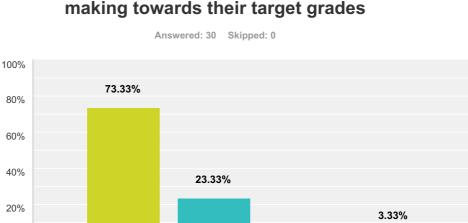


## Q1 The discussions I had with the teaching staff were useful

	Strongly Agree (1)	Agree (2)	Unsure (3)	Disagree (4)	Total	Weighted Average
(no label)	76.67%	23.33%	0.00%	0.00%		
	23	7	0	0	30	1.23

Basic Statistics								
Minimum	Maximum	Median	<b>Mean</b>	Standard Deviation				
1.00	2.00	1.00	1.23	0.42				



(no label)

Disagree

# Q2 I am happy with the progress my child is making towards their target grades

	Strongly Agree (1)	Agree (2)	Unsure (3)	Disagree (4)	Total	Weighted Average
(no label)	73.33%	23.33%	0.00%	3.33%		
	22	7	0	1	30	1.33
	•					·

Unsure

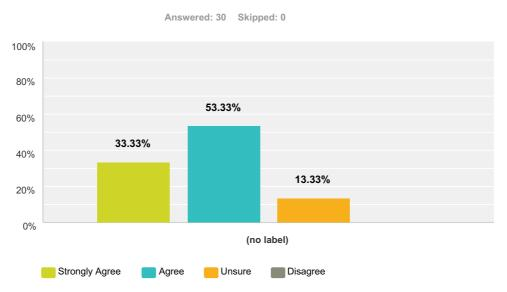
Agree

0%

Strongly Agree

Basic Statistics				
Minimum	<b>Maximum</b>	Median	<b>Mean</b>	Standard Deviation
1.00	4.00	1.00	1.33	0.65

#### Q3 My child receives lots of homework to do at home



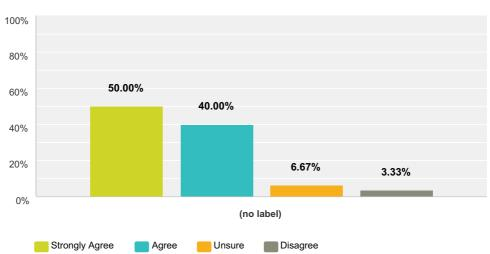
	Strongly Agree (1)	Agree (2)	Unsure (3)	Disagree (4)	Total	Weighted Average
(no label)	33.33%	53.33%	13.33%	0.00%		
	10	16	4	0	30	1.80

Basic Statistics								
	Maximum	Median	<b>Mean</b>	Standard Deviation				
	3.00	2.00	1.80	0.65				

#### Year 11 PTC Survey - 9 November 2016

#### Q4 My child is being stretched academically

Answered: 30 Skipped: 0

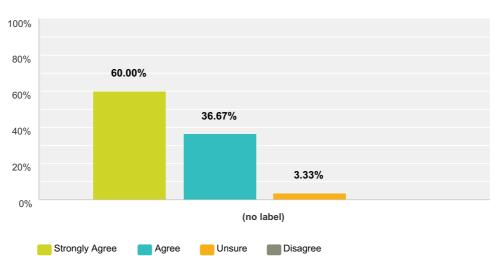


	Strongly Agree (1)	Agree (2)	Unsure (3)	Disagree (4)	Total	Weighted Average
(no label)	50.00%	40.00%	6.67%	3.33%		
	15	12	2	1	30	1.63

Basic Statistics				
Minimum	<b>Maximum</b>	Median	<b>Mean</b>	Standard Deviation
1.00	4.00	1.50	1.63	0.75

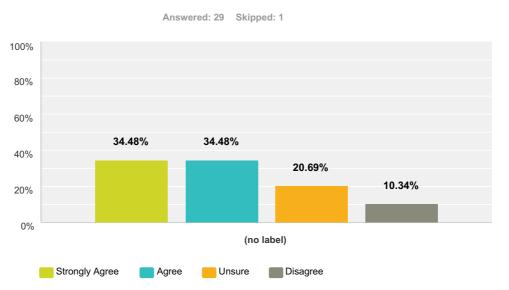
#### Q5 My child is supported in her/his learning

Answered: 30 Skipped: 0



	Strongly Agree (1)	Agree (2)	Unsure (3)	Disagree (4)	Total	Weighted Average
(no label)	60.00%	36.67%	3.33%	0.00%		
	18	11	1	0	30	1.43

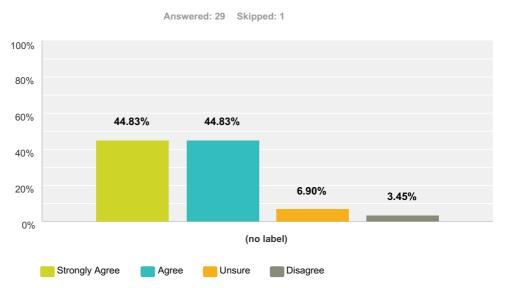
Basic Statistics				
Minimum	Maximum	<b>Median</b>	<b>Mean</b>	Standard Deviation
1.00	3.00	1.00	1.43	0.56



## Q6 I have useful phone calls with my child's assertive mentor

	Strongly Agree (1)	Agree (2)	Unsure (3)	Disagree (4)	Total	Weighted Average
(no label)	34.48%	34.48%	20.69%	10.34%		
	10	10	6	3	29	2.07

Basic Statistics								
<b>Minimum</b> 1.00	Maximum 4.00	Median 2.00	<b>Mean</b> 2.07	Standard Deviation				
1.00	4.00	2.00	2.01	0.00				

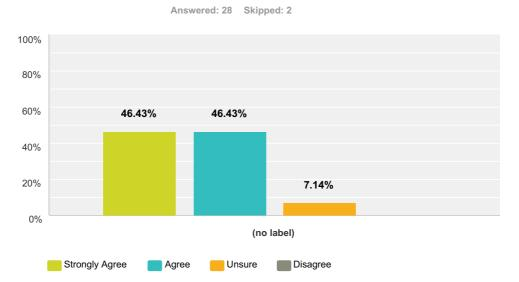


## Q7 I know how to help and support my child reach their target grades

	Strongly Agree (1)	Agree (2)	Unsure (3)	Disagree (4)	Total	Weighted Average
(no label)	44.83%	44.83%	6.90%	3.45%		
	13	13	2	1	29	1.69

Basic Statistics						
Minimum	Maximum	Median	Mean	Standard Deviation		
1.00	4.00	2.00	1.69	0.75		

### Q8 I am kept well informed about how my child is getting on at the Academy

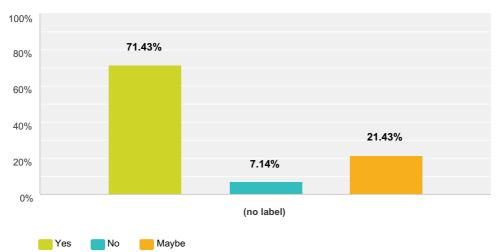


	Strongly Agree (1)	Agree (2)	Unsure (3)	Disagree (4)	Total	Weighted Average
(no label)	46.43%	46.43%	7.14%	0.00%		
	13	13	2	0	28	1.61

Basic Statistics					
<b>Minimum</b> 1.00	Maximum 3.00	Median 2.00	<b>Mean</b> 1.61	Standard Deviation	
	0.00	2.00			

#### Q9 My child is considering joining The Bourne Academy 6th Form (Sept 2017 entry)

Answered: 28 Skipped: 2



	Yes (1)	No (2)	Maybe (3)	Total	Weighted Average
(no label)	71.43%	7.14%	21.43	%	
	20	2		6 28	1.50
			:		
Basic Statistics					
Minimum	Maximum	Mec	lian Me	ean S	tandard Deviation
1.00	3.00	1.00	) 1.5	50 0	.82

#### Q10 Any other comments:

Answered: 6 Skipped: 24

#	Responses	Date
1	Thankyou!	11/10/2016 10:21 AM
2	Mr Roberts is the best!	11/10/2016 9:44 AM
3	Very happy with meetings with teachers. All teachers were very passionate and seemed dedicated to help Peter to achieve his very best.	11/10/2016 9:43 AM
4	I think you put children under too much pressure, give them a break, they are still children. They have all their lives for pressure, school should be enjoyed not dreaded. I know my children find school a very stressful place and I don't see how that is helpful to anyone.	11/10/2016 9:42 AM
5	Car Park needs supervising, getting dangerous!	11/10/2016 9:28 AM
6	Thank you :-)	11/10/2016 9:23 AM