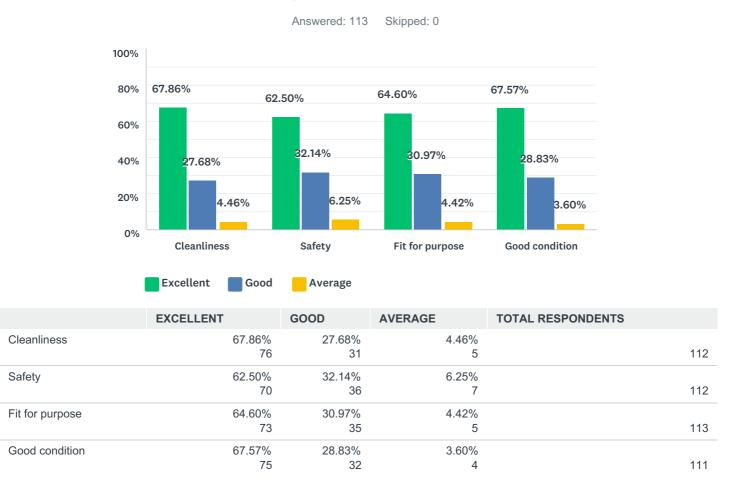
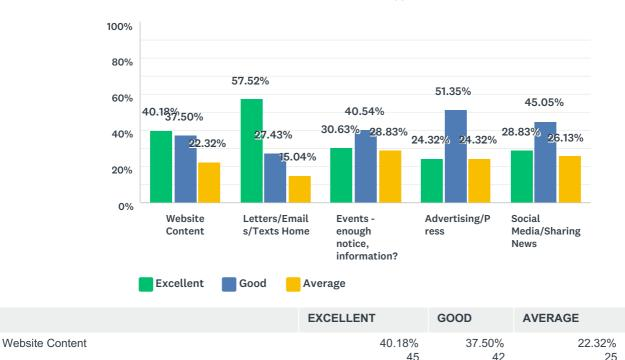
### Q1 How well do we provide a clean, safe and pleasant environment for your children?



#### Q2 How good are we at communicating with you in the following ways?



Answered: 113 Skipped: 0

TOTAL

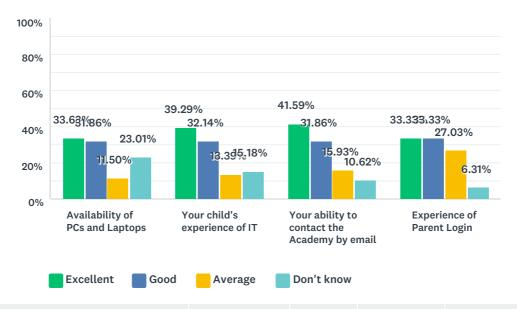
112

Letters/Emails/Texts Home	57.52%	27.43%	15.04%	
	65	31	17	113
Events - enough notice, information?	30.63%	40.54%	28.83%	
-	34	45	32	111
Advertising/Press	24.32%	51.35%	24.32%	
-	27	57	27	111
Social Media/Sharing News	28.83%	45.05%	26.13%	
-	32	50	29	111

### Q3 How well do we support your child with computers and IT, both in school and at home?

Skipped: 0

Answered: 113



	EXCELLENT	GOOD	AVERAGE	DON'T KNOW	TOTAL
Availability of PCs and Laptops	33.63% 38	31.86% 36	11.50% 13	23.01% 26	113
Your child's experience of IT	39.29% 44	32.14% 36	13.39% 15	15.18% 17	112
Your ability to contact the Academy by email	41.59% 47	31.86% 36	15.93% 18	10.62% 12	113
Experience of Parent Login	33.33% 37	33.33% 37	27.03% 30	6.31% 7	111

# Q4 From what you learn from your child, what do you think of the catering here at the Academy?

Answered: 111 Skipped: 2



	EXCELLENT	GOOD	AVERAGE		TOTAL	WEIGHTED AVERAGE
	EXCELLENT	GOOD	AVERAGE	N/A	TOTAL	WEIGHTED AVERAGE
Price?	18.18%	33.64%	34.55%	13.64%		
	20	37	38	15	110	2.19
Variety?	17.12%	36.04%	32.43%	14.41%		
	19	40	36	16	111	2.18
Quality?	19.09%	43.64%	23.64%	13.64%		
	21	48	26	15	110	2.05
Quantity?	18.18%	38.18%	29.09%	14.55%		
	20	42	32	16	110	2.13
Biometric payment system?	42.99%	27.10%	12.15%	17.76%		
	46	29	13	19	107	1.63

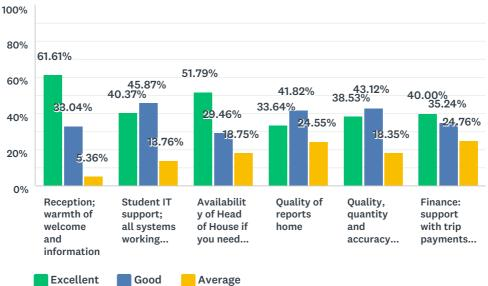
### Q5 Is there any additional help we can offer you in any of the following areas?

Answered: 113 Skipped: 0

ANSWER CHOICES	RESPONSES	
Finance?	74.34%	84
Admissions?	63.72%	72
Communication?	70.80%	80
Attendance?	65.49%	74
Exams/Homework?	69.91%	79
Trips?	74.34%	84
Other?	66.37%	75

### Q6 Can you comment on the following things we do to support your child at school?

Answered: 113 Skipped: 0



	EXCELLENT	GOOD	AVERAGE	TOTAL
Reception; warmth of welcome and information	61.61%	33.04%	5.36%	
	69	37	6	112
Student IT support; all systems working accurately/on time	40.37%	45.87%	13.76%	
	44	50	15	109
Availability of Head of House if you need them	51.79%	29.46%	18.75%	
	58	33	21	112
Quality of reports home	33.64%	41.82%	24.55%	
	37	46	27	110
Quality, quantity and accuracy of our information to you	38.53%	43.12%	18.35%	
	42	47	20	109
Finance: support with trip payments/other financial issues	40.00%	35.24%	24.76%	
	42	37	26	105

### Q7 As far as you know, how well do we support your child's wider learning and development?



TOTAL

Exams (yrs 10-13) - efficient and accurate organisation	28.57% 32	22.32% 25	8.93% 10	40.18% 45	112
Library - books and resources, IT, creative ideas	26.79% 30	46.43% 52	8.93% 10	17.86% 20	112
Work experience & careers (yrs 10-13) - range of opportunity, organisation, inspiring enough?	25.89% 29	19.64% 22	9.82% 11	44.64% 50	112

# Q8 The Academy endeavours to engage with parents regularly for positive feedback and greater involvement. To help us improve, please rank the following :



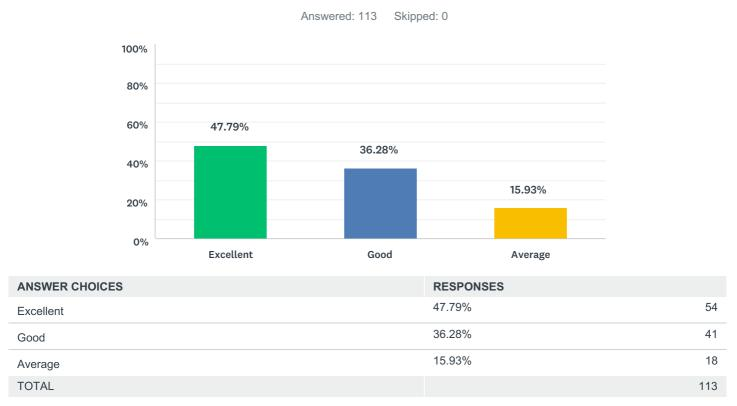
Answered: 113 Skipped: 0

	EXCELLENT	GOOD	AVERAGE	N/A	TOTAL
Parent Teacher Consultation Evenings	47.79%	31.86%	13.27%	7.08%	
	54	36	15	8	113
Open Evenings	41.28%	37.61%	11.01%	10.09%	
	45	41	12	11	109
Parent Voice Team Meetings	16.96%	20.54%	5.36%	57.14%	
	19	23	6	64	112
All Academy Events	35.45%	36.36%	10.91%	17.27%	
	39	40	12	19	110
All Communications - letters/emails/texts/website/newsletter	35.40%	41.59%	19.47%	3.54%	
	40	47	22	4	113
Other	23.29%	26.03%	10.96%	39.73%	
	17	19	8	29	73

# Q9 Do you have any overall comments or suggestions for improving our support service to you?

Answered: 27 Skipped: 86

Q10 How would you rate the non-teaching and office support you and your child receives from the Academy?



#### Q11 Are you able to further support The Bourne Academy in any way? (e.g. by providing supplies, contacts, time, skills, speakers, 6th form mentoring or funding)

Answered: 21 Skipped: 92