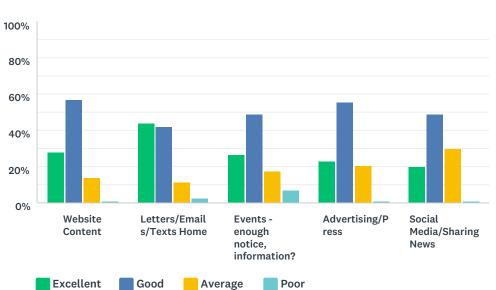
Q1 How well do we provide a clean, safe and pleasant environment for your children?



EXCELLENT **TOTAL RESPONDENTS** GOOD **AVERAGE** POOR Cleanliness 51.16% 46.51% 2.33% 0.00% 40 2 0 86 44 Safety 50.00% 45.35% 3.49% 1.16% 39 3 86 43 1 50.00% 47.67% 2.33% 0.00% Fit for purpose 43 41 2 0 86 1.19% 0.00% Good condition 51.19% 47.62% 43 40 1 0 84

Q2 How good are we at communicating with you in the following ways?



Answered: 86 Skipped: 0

| | EXCELLENT | GOOD | AVERAGE | POOR | TOTAL |
|--------------------------------------|-----------|--------|---------|-------|-------|
| Website Content | 27.91% | 56.98% | 13.95% | 1.16% | |
| | 24 | 49 | 12 | 1 | 86 |
| Letters/Emails/Texts Home | 44.19% | 41.86% | 11.63% | 2.33% | |
| | 38 | 36 | 10 | 2 | 86 |
| Events - enough notice, information? | 26.74% | 48.84% | 17.44% | 6.98% | |
| | 23 | 42 | 15 | 6 | 86 |
| Advertising/Press | 22.89% | 55.42% | 20.48% | 1.20% | |
| | 19 | 46 | 17 | 1 | 83 |
| Social Media/Sharing News | 20.24% | 48.81% | 29.76% | 1.19% | |
| | 17 | 41 | 25 | 1 | 84 |

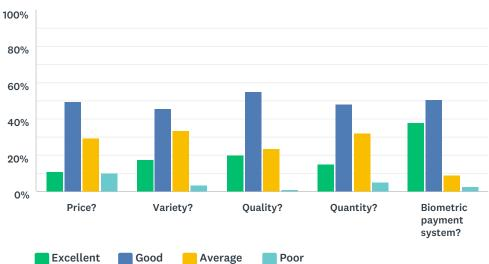
Q3 How well do we support your child with computers and IT, both in school and at home? (Parent Login through the website will be available from September 2017)



| | EXCELLENT | GOOD | AVERAGE | POOR | DON'T KNOW | TOTAL |
|--|--------------|--------------|--------------|------------|--------------|-------|
| Availability of PCs and Laptops | 22.62% 19 | 50.00% 42 | 15.48% 13 | 2.38% 2 | 9.52% 8 | 84 |
| Your child's experience of IT | 18.82% 16 | 58.82% 50 | 14.12% 12 | 3.53% 3 | 4.71% 4 | 85 |
| Your ability to contact the Academy by email | 28.57% 24 | 40.48% 34 | 11.90% 10 | 3.57% 3 | 15.48% 13 | 84 |

Q4 From what you learn from your child, what do you think of the catering here at the Academy?

Answered: 81 Skipped: 5



| | EXCELLENT | GOOD | AVERAGE | POOR | TOTAL | WEIGHTED AVERAGE |
|---------------------------|-----------|--------|---------|-------|-------|------------------|
| Price? | 11.11% | 49.38% | 29.63% | 9.88% | | |
| | 9 | 40 | 24 | 8 | 81 | 2.38 |
| Variety? | 17.28% | 45.68% | 33.33% | 3.70% | | |
| | 14 | 37 | 27 | 3 | 81 | 2.23 |
| Quality? | 20.00% | 55.00% | 23.75% | 1.25% | | |
| | 16 | 44 | 19 | 1 | 80 | 2.06 |
| Quantity? | 14.81% | 48.15% | 32.10% | 4.94% | | |
| | 12 | 39 | 26 | 4 | 81 | 2.27 |
| Biometric payment system? | 37.97% | 50.63% | 8.86% | 2.53% | | |
| | 30 | 40 | 7 | 2 | 79 | 1.76 |

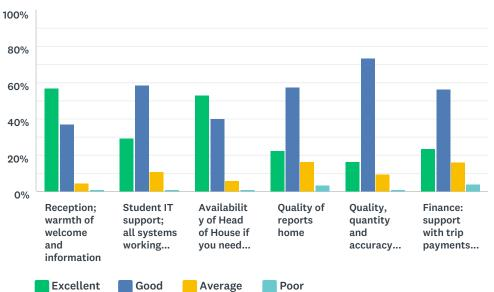
Q5 Is there any additional help we can offer you in any of the following areas?

Answered: 86 Skipped: 0

| ANSWER CHOICES | RESPONSES | |
|-----------------|-----------|----|
| Finance? | 74.42% | 64 |
| Admissions? | 67.44% | 58 |
| Communication? | 68.60% | 59 |
| Attendance? | 69.77% | 60 |
| Exams/Homework? | 74.42% | 64 |
| Trips? | 73.26% | 63 |
| Other? | 70.93% | 61 |

Q6 Can you comment on the following things we do to support your child at school?

Answered: 86 Skipped: 0

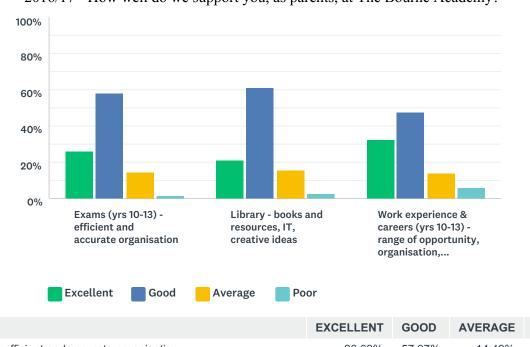


2016/17 - How well do we support you, as parents, at The Bourne Academy?

| | EXCELLENT | GOOD | AVERAGE | POOR | TOTAL |
|--|-----------|--------|---------|-------|-------|
| | | | | | |
| Reception; warmth of welcome and information | 56.98% | 37.21% | 4.65% | 1.16% | |
| | 49 | 32 | 4 | 1 | 86 |
| Student IT support; all systems working accurately/on time | 29.27% | 58.54% | 10.98% | 1.22% | |
| | 24 | 48 | 9 | 1 | 82 |
| Availability of Head of House if you need them | 53.01% | 39.76% | 6.02% | 1.20% | |
| | 44 | 33 | 5 | 1 | 83 |
| Quality of reports home | 22.35% | 57.65% | 16.47% | 3.53% | |
| | 19 | 49 | 14 | 3 | 85 |
| Quality, quantity and accuracy of our information to you | 16.28% | 73.26% | 9.30% | 1.16% | |
| | 14 | 63 | 8 | 1 | 86 |
| Finance: support with trip payments/other financial issues | 23.68% | 56.58% | 15.79% | 3.95% | |
| | 18 | 43 | 12 | 3 | 76 |

Q7 As far as you know, how well do we support your child's wider learning and development?

Answered: 86 Skipped: 0



2016/17 - How well do we support you, as parents, at The Bourne Academy?

| | EXCELLENT | GOOD | AVERAGE | POOR | TOTAL |
|---|--------------|--------------|--------------|------------|-------|
| Exams (yrs 10-13) - efficient and accurate organisation | 26.09% 18 | 57.97% 40 | 14.49% 10 | 1.45% 1 | 69 |
| Library - books and resources, IT, creative ideas | 21.18% 18 | 61.18% 52 | 15.29% 13 | 2.35% 2 | 85 |
| Work experience & careers (yrs 10-13) - range of opportunity, organisation, inspiring enough? | 32.31% 21 | 47.69% 31 | 13.85% 9 | 6.15% 4 | 65 |

Q8 The Academy endeavours to engage with parents regularly for positive feedback and greater involvement. To help us improve, please rank the following :



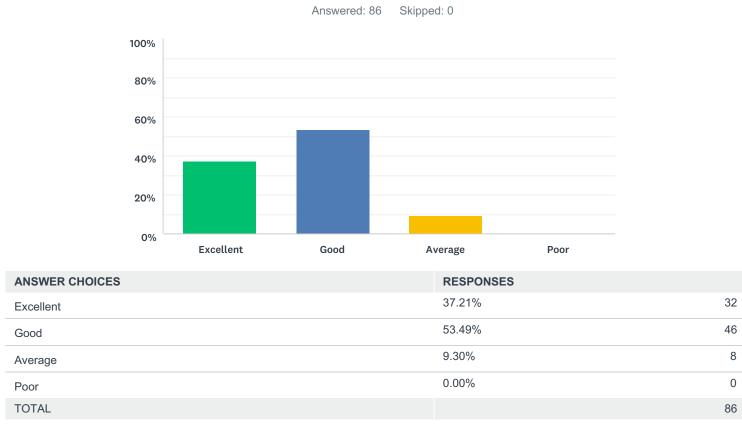
85

| 32.50% | 61.25% | 6.25% | 0.00% | |
|--------|--|---|---|--|
| 26 | 49 | 5 | 0 | 80 |
| 18.75% | 67.19% | 10.94% | 3.13% | |
| 12 | 43 | 7 | 2 | 64 |
| 25.30% | 67.47% | 7.23% | 0.00% | |
| 21 | 56 | 6 | 0 | 83 |
| 32.94% | 52.94% | 11.76% | 2.35% | |
| 28 | 45 | 10 | 2 | 85 |
| 25.00% | 56.82% | 15.91% | 2.27% | |
| 11 | 25 | 7 | 1 | 44 |
| | 26 18.75% 12 25.30% 21 32.94% 28 25.00% | 26 49 18.75% 67.19% 12 43 25.30% 67.47% 21 56 32.94% 52.94% 28 45 25.00% 56.82% | 26 49 5 18.75% 67.19% 10.94% 12 43 7 25.30% 67.47% 7.23% 21 56 6 32.94% 52.94% 11.76% 28 45 10 25.00% 56.82% 15.91% | $\begin{array}{c cccccc} 26 & 49 & 5 & 0 \\ \hline 18.75\% & 67.19\% & 10.94\% & 3.13\% \\ 12 & 43 & 7 & 2 \\ \hline 25.30\% & 67.47\% & 7.23\% & 0.00\% \\ 21 & 56 & 6 & 0 \\ \hline 32.94\% & 52.94\% & 11.76\% & 2.35\% \\ 28 & 45 & 10 & 2 \\ \hline 25.00\% & 56.82\% & 15.91\% & 2.27\% \\ \hline \end{array}$ |

Q9 Do you have any overall comments or suggestions for improving our support service to you?

Answered: 18 Skipped: 68

Q10 How would you rate the non-teaching and office support you and your child receives from the Academy?



Q11 Are you able to further support The Bourne Academy in any way? (e.g. by providing supplies, contacts, time, skills, speakers, 6th form mentoring or funding)

Answered: 7 Skipped: 79