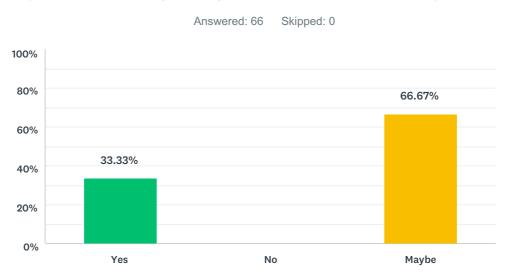
Q1 My child's Primary School is:

		Answe	ered: 66 Skipped:	0		
10	00%					
	2001					
	80%					
	60%					
	40%					
		13.64% 1	3.645.15%			
:	20% 1.52 ^{3,034,55}			1.52%	7.5 7. 58%	
	0%					
		earCanfChri LeafHill He voodord st (ElmViewhe Heatthe) an h KingA			St TalbWintOth eMarkot on r 's	
ANSWER CHOICES				RESPONS	ES	
Bethany Junior (1)				1.52%		1
Bishop Aldhelms (2)				3.03%		2
Bearwood (3)				4.55%		3
Canford Heath Juniors	s (4)			0.00%		0
Christ the King (5)				9.09%		6
Leaf (Elm) Academy (6)			1.52%		1
Hill View (7)				13.64%		9
Heatherlands (8)				6.06%		4
Kingsleigh (9)				13.64%		9
Kinson (10)				15.15%		10
Moordown St John's (11)			4.55%		3
Muscliff (12)				4.55%		3
Parkfield (13)				0.00%		0
St Joseph's (14)				0.00%		0
St Michael's (15)				0.00%		0
St Luke's (16)				1.52%		1
St Mark's (17)				3.03%		2
Talbot (18)				3.03%		2
Winton (19)				7.58%		5
Other (20)				7.58%		5
TOTAL						66
BASIC STATISTICS						
Minimum 1.00		Maximum 20.00	Median 9.00	Mean 10.24	Standard Deviation 5.23	

2017 Open Evening Survey

#	OTHER (PLEASE SPECIFY)	DATE
1	Montpelier,, London W5 2QT	9/14/2017 11:17 AM
2	Queens Park Academy	9/14/2017 10:53 AM
3	Sturminster Newton	9/14/2017 10:28 AM
4	Kings Park	9/14/2017 10:11 AM
5	Epiphany	9/14/2017 10:08 AM

Q2 My child will be joining The Bourne Academy in Year 7:



ANSWER CHOICES			RESPONSES		
Yes (1)			33.33%		22
No (2)			0.00%		0
Maybe (3)			66.67%		44
TOTAL					66
BASIC STATISTICS					
Minimum 1.00	Maximum 3.00	Median 3.00	Mean 2.33	Standard Deviation 0.94	

3 / 12

Q3 What is most important to you when choosing a school?

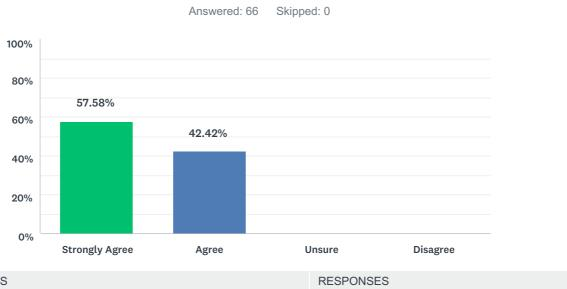


ANSWER CHOICES	RESPONSES	
Exam results (1)	58.06%	36
Good behaviour (2)	61.29%	38
Reputation (3)	53.23%	33
Extra Curricular Activities (4)	50.00%	31
Trips and Outings (5)	22.58%	14
Total Respondents: 62		

BASIC STATISTICS

Minimum 1.00		Maximum 5.00	Median 3.00	Mean 2.66	Standard 1.29	Deviation
#	OTHER (PLEASE SPEC	IFY)				DATE
1	Education					9/14/2017 11:17 AM
2	Where my child feels hap	ру				9/14/2017 11:04 AM
3	'feeling' of the school, ch	ild's reaction				9/14/2017 11:02 AM
4	My child's happiness					9/14/2017 10:57 AM
5	Welcoming environment					9/14/2017 10:28 AM
6	SEND					9/14/2017 10:21 AM
7	Confidence. Opportunitie	es to succeed				9/14/2017 10:18 AM
8	Encouraging an enthusia	ism for learning				9/14/2017 10:17 AM
9	Support within the schoo	I				9/14/2017 10:05 AM
10	To be happy					9/14/2017 9:56 AM
11	SEN provision. Inclusive	culture				9/14/2017 9:54 AM

Q4 I am impressed with the facilities at the Academy.



ANSWER C	HOICES			RESPONSES		
Strongly Ag	ree (1)			57.58%		38
Agree (2)				42.42%		28
Unsure (3)				0.00%		0
Disagree (4)			0.00%		0
TOTAL						66
BASIC STA	TISTICS					
Minimum 1.00		Maximum 2.00	Median 1.00	Mean 1.42	Standard Deviation 0.49	
#	OTHER (PLEASE S	PECIFY)			DATE	
1	Science and Techno	logy areas			9/14/2017 9:5	7 AM

Q5 I enjoyed the presentations.

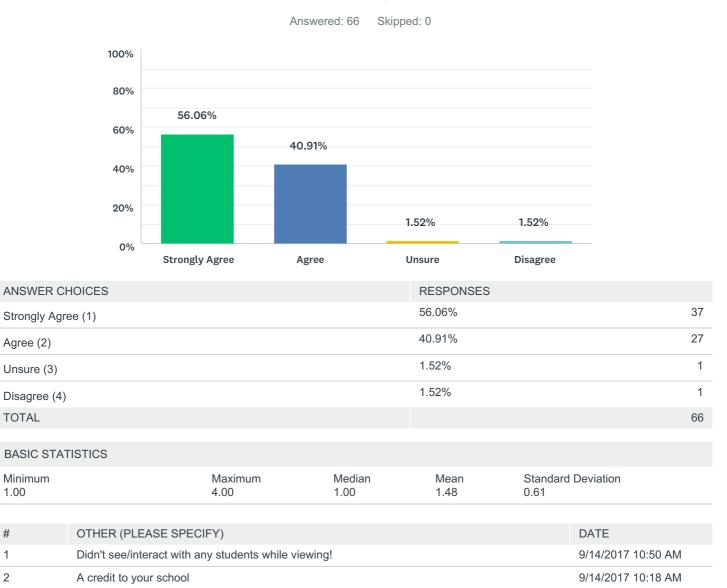
Skipped: 0 Answered: 66 100% 80% 60% 45.45% 39.39% 40% 13.64% 20% 1.52% 0% Strongly Agree Unsure Disagree Didn't not Agree attend presentation

ANSWER CHOICES	RESPONSES	
Strongly Agree (1)	45.45%	30
Agree (2)	39.39%	26
Unsure (3)	1.52%	1
Disagree (4)	0.00%	0
Didn't not attend presentation (5)	13.64%	9
TOTAL		66

BASIC STATISTICS

Minimum 1.00		Maximum 5.00	Median 2.00	Mean 1.97	Standaro 1.30	d Deviation
#	OTHER (PLEASE SPEC	CIFY)				DATE
1	PE was amazing and good treasure hunt in maths.					9/14/2017 10:53 AM
2	Didn't see them, but the student who showed us round was very good though.					9/14/2017 10:29 AM
3	Very impressed with the variety of student lead presentations					9/14/2017 10:26 AM
4	I have been other years and did enjoy them.					9/14/2017 10:09 AM
5	Unfortunately, didn't attend					9/14/2017 10:05 AM

Q6 Students from the Academy interacted well with us.

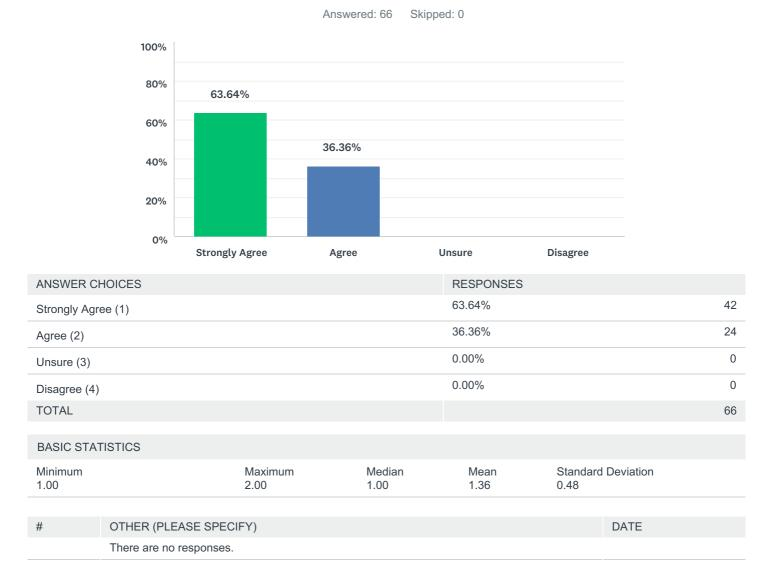


1.00

#

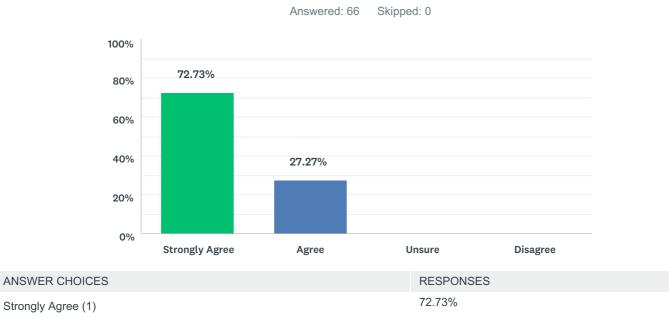
1

2



Q7 I liked the atmosphere in the Academy.

Q8 The staff were friendly and knowledgeable.



Strongly A	gree (1)			72.73%		48
Agree (2)				27.27%		18
Unsure (3))			0.00%		0
Disagree (4)			0.00%		0
TOTAL						66
BASIC ST	ATISTICS					
Minimum 1.00		Maximum 2.00	Median 1.00	Mean 1.27	Standard Deviation 0.45	
#	OTHER (PLEASE	SPECIFY)			DATE	
1	Really liked the w	ay teachers interacted with	n the children, put the	em at ease.	9/14/2017 11:1	5 AM

Q9 I am happy with the subject options on offer.

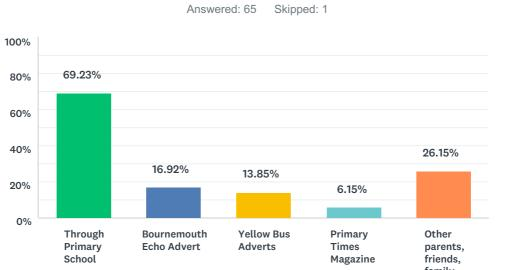
			Answered: 6	6 Skipped: 0		
	100%					
	80%	63.64%				
	60%					
	40%		34.85%			
	20%			1.52%		
	0%	Strongly Agree	Agree	Unsure	Disagree	ма.
ANSWER CI	HOICES			RESPONSE	S	
Strongly Agr	ee (1)			63.64%		42
Agree (2)				34.85%		23
Unsure (3)				1.52%		1
Disagree (4)				0.00%		0
TOTAL						66
BASIC STA	TISTICS					
Minimum 1.00		Maximum 3.00	Mec 1.00		Standard De 0.52	viation
#	OTHER (PLE	ASE SPECIFY)			D	ATE

There are no responses.

Q10 Any other comments:

Answered: 15 Skipped: 51

#	RESPONSES	DATE
1	A great evening. Well done!	9/14/2017 11:11 AM
2	Loved it.	9/14/2017 11:09 AM
3	Great school	9/14/2017 11:09 AM
4	Our tour guide Megan (Yr 11) was fantastic.	9/14/2017 11:02 AM
5	Love this school	9/14/2017 10:58 AM
6	Everyone was so helpful. Treasure hunt in maths was really good. Friendly teachers.	9/14/2017 10:57 AM
7	Welcoming. Staff were very friendly, especially Mr Warman.	9/14/2017 10:53 AM
8	Riley (Year 7) showed us round. He was a very charming young man. He really sold The Bourne Academy Well.	9/14/2017 10:22 AM
9	Year 7 students were all happily settled in such a short time	9/14/2017 10:20 AM
10	More Tour Guides!	9/14/2017 10:15 AM
11	Really enjoyed the Open Evening. Friendly, enthusiastic pupils and staff	9/14/2017 10:13 AM
12	Friendly and professional in all aspects	9/14/2017 10:09 AM
13	Super Open Evening - not enough time	9/14/2017 10:07 AM
14	Very accommodating staff with the question I had. Should be proud.	9/14/2017 10:05 AM
15	A lovely feel to the school	9/14/2017 9:58 AM



Q11 How did you hear about out Open Evening

	family	
ANSWER CHOICES	RESPONSES	
Through Primary School (1)	69.23%	45
Bournemouth Echo Advert (2)	16.92%	11
Yellow Bus Adverts (3)	13.85%	9
Primary Times Magazine (4)	6.15%	4
Other parents, friends, family (5)	26.15%	17
Total Respondents: 65		

BASIC STATISTICS

Minimum 1.00		Maximum 5.00	Median 1.00	Mean 2.27	Standaro 1.59	d Deviation
#	OTHER					DATE
1	Website					9/14/2017 11:17 AM
2	Year 5 talk					9/14/2017 10:57 AM
3	After talk, there was no guidance on 'what next'. Felt a little lost wondering around!					9/14/2017 10:50 AM
4	Facebook					9/14/2017 10:20 AM
5	TBA website					9/14/2017 10:17 AM
6	TBA Website					9/14/2017 10:15 AM
7	Have a daughter in Yea	r 11				9/14/2017 9:59 AM
8	On-line					9/14/2017 9:55 AM