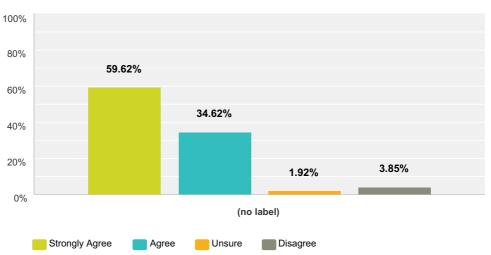
Q1 My child has settled into GCSE/BTEC studies well

Answered: 52 Skipped: 0



	Strongly Agree (1)	Agree (2)	Unsure (3)	Disagree (4)	Total	Weighted Average
(no label)	59.62%	34.62%	1.92%	3.85%		
	31	18	1	2	52	1.50

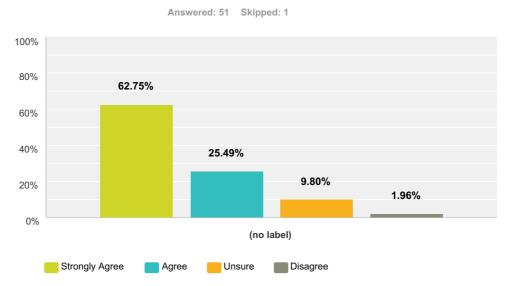
Basic Statistics				
Minimum 1.00	Maximum 4.00	Median 1.00	Mean 1.50	Standard Deviation 0.72

Q2 The discussions I had with the staff were useful

	Strongly Agree (1)	Agree (2)	Unsure (3)	Disagree (4)	Total	Weighted Average
(no label)	69.23%	30.77%	0.00%	0.00%		
	36	16	0	0	52	1.31

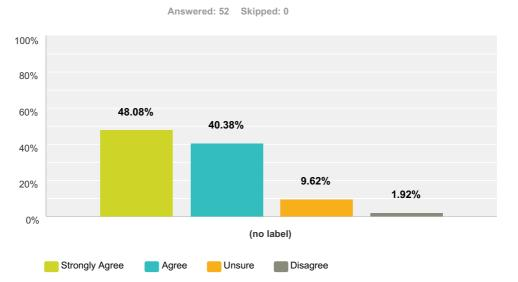
Minimum Maximum Median Mean Standard Deviation 1.00 2.00 1.00 1.31 0.46	Basic Statistics				
1.00 2.00 1.00 1.51 0.40	Minimum 1.00	Maximum 2.00	Median 1.00	1 31	Standard Deviation 0.46

Q3 I am happy with the progress my child is making towards their target grades



51	trongly Agree (1)	Agree (2)	Unsure (3)	Disagree (4)	Total	Weighted Average
(no label)	62.75%	25.49%	9.80%	1.96%		
	32	13	5	1	51	1.51

Basic Statistics				
Minimum 1.00	Maximum 4.00	Median 1.00	Mean 1.51	Standard Deviation



Q4 I know how to help and support my child reach their target grades

	Strongly Agree (1)	Agree (2)	Unsure (3)	Disagree (4)	Total	Weighted Average
(no label)	48.08%	40.38%	9.62%	1.92%		
	25	21	5	1	52	1.65

Basic Statistics									
Minimum	Maximum	Median	Mean	Standard Deviation					
1.00	4.00	2.00	1.65	0.73					

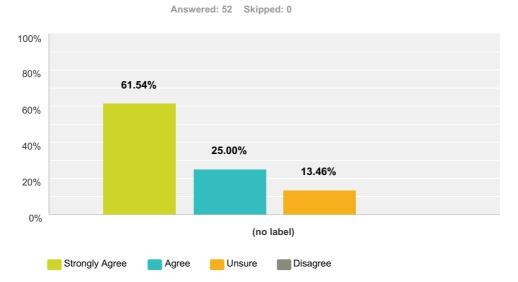
100% 80% 60% 46.15% 40.38% 13.46% 20% 0% (no label) Strongly Agree Agree Unsure Disagree

Q5 My child receives enough home learning Answered: 52 Skipped: 0

	Strongly Agree (1)	Agree (2)	Unsure (3)	Disagree (4)	Total	Weighted Average
(no label)	46.15%	40.38%	13.46%	0.00%		
	24	21	7	0	52	1.67

Basic Statistics				
Minimum	Maximum	Median	Mean	Standard Deviation
1.00	3.00	2.00	1.67	0.70

Q6 I am kept well informed about how my child is getting on at the Academy

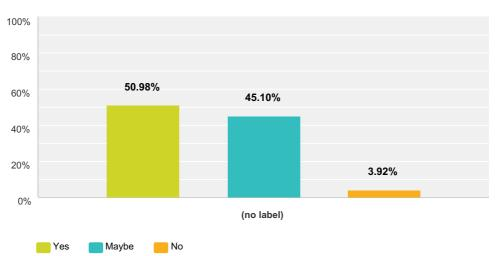


	Strongly Agree (1)	Agree (2)	Unsure (3)	Disagree (4)	Total	Weighted Average
(no label)	61.54%	25.00%	13.46%	0.00%		
	32	13	7	0	52	1.52

Basic Statistics									
Minimum 1.00	Maximum 3.00	Median 1.00	Mean 1.52	Standard Deviation 0.72					

Q7 Is your child considering to join the Academy 6th Form in 2018?

Answered: 51 Skipped: 1



	Yes (1)	Maybe (2)	No (3)	Total	Weighted Average
(no label)	50.98%	45.10%	3.92%		
	26	23	2	51	1.53

Minimum 1.00 Maximum 3.00 Median 1.00 Mean 1.53 Standard Deviation 0.57

#	Any other comments	Date
1	All positive, apart from one of his teachers, who was very negative.	11/24/2016 9:16 AM
2	Disruptive children stop my daughter from learning!!	11/24/2016 9:11 AM
3	Really happy with E's progress at the Academy and has a great future ahead of her. Keep up the good work!	11/24/2016 9:10 AM
4	Pleased with his progress.	11/24/2016 9:08 AM
5	Lee is very settled at school and I am very pleased with his progress in all subjects.	11/24/2016 9:07 AM
6	Thank you for all the hard work The Bourne Academy does for my daughter.	11/24/2016 9:06 AM
7	My child is new to the school, therefore I need to see more teachers etc, to see how he is settling in all subject.	11/24/2016 9:05 AM
8	AMAZING SKOOL :-) (Their spelling!!! - Dee)	11/24/2016 9:03 AM
9	GREAT SCHOOL! :-) 10/10	11/24/2016 8:55 AM
10	Needs to study at home more!! :-(11/24/2016 8:52 AM
11	Good feedback from teachers. Very pleased with The Bourne Academy.	11/24/2016 8:51 AM
12	Love all the colours P learning styles!	11/24/2016 8:49 AM
13	I have some concerns over very large class sizes, as my daughter is not overly confident and concerned she may get over looked, reflecting on her exam results.	11/24/2016 8:48 AM
14	My daughter has continued to be very happy at the Academy. I am very happy with her development.	11/24/2016 7:57 AM
15	Very pleased with the school.	11/24/2016 7:57 AM